

ET DE GESTION

Class of 2016

PhD Post-Graduate Information

PhD Degree

Doctoral School: ECONOMIC, LAW, POLITICAL AND MANAGEMENT SCIENCES

The situation of our doctors, and more specifically, their professional integration, was observed on December 1st 2017, one year after the date of their defense, and on December 1st 2019, three years after their defense. This study was carried out using a questionnaire designed by the Ministry of Higher Education, Research and Innovation (MESRI), which oversees all French universities.

Number of PhD holders surveyed: 19

Number of respondents: 14

Response rate:

74%

Contents

- 1 Profile of respondents
- 2 Studies before PhD program
- 3 PhD program
- 4 Situation of PhD holders on December 1st 2019
- 5 Developments in doctors' situations after 1 year and after 3 years

1 - Profile of respondents

All PhD holders

Sex				
	Ν	%		
Female	5	26%		
Male	14	74%		
Total	19	100%		

Nationality

	IN	%
French	9	47%
Foreign	10	53%
Total	19	100%

Nationality

Age

Average = 31 years Standard deviation = 4

	Ν	%
Under 24 years	0	0%
24 to 29 years	8	42%
30 to 34 years	8	42%
35 to 39 years	2	11%
40 to 44 years	1	5%
45 years and over	0	0%
Total	19	100%

Responding PhD holders

Female

Male

Total

Sex	
JEX	

Ν

9

%

36%

64%

100%

	N
French	6
Foreign	8
Total	14

Age

Average = **31** years Standard deviation = **5**

	N	%
Under 24 years	0	0%
24 to 29 years	7	50%
30 to 34 years	6	43%
35 to 39 years	0	0%
40 to 44 years	1	7%
45 years and over	0	0%
Total	14	100%

<u>NOTE</u>: The profile of respondents is similar to that of the PhD holders surveyed, with the exception of foreign doctors, who are under - represented among the respondents.

%

43%

57%

100%

2 - Studies before PhD program

► Last degree(s) awarded before PhD program

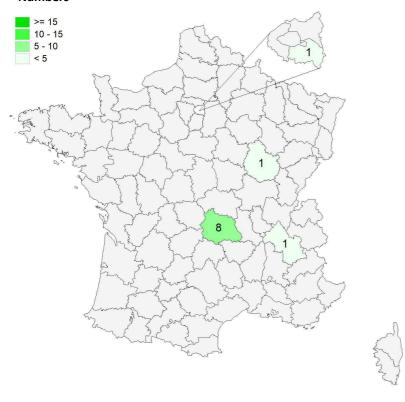
	N
A Master's degree or equivalent	15
An Engineering degree	0
A degree in Management or Commerce	0
A Medical, Pharmacy or Veterinary degree	0
A PhD degree other than the last one awarded	0
A Validation of Professional Accomplishments (VAP)	0

Response rate: 100%

► Location of last degree received

43% of doctors received their last degree from another institution than UCA.

Numbers



Geographical distribution

Auvergne-Rhône-Alpes	9	64%
lle-de-France	1	7%
Other department in mainland France	1	7%
Abroad:	3	21%
Burkina Faso	1	
Tunisia	2	

Response rate: 100%

Professional status before receiving PhD

- 4 doctors were employed before the PhD program.
- At enrollment, **4** doctors had a job unrelated to their PhD project, of whom **3** held onto the job during the program.



3 - PhD program

▶ PhD Specialization

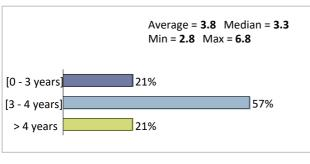
	Female	Male
Private Law and Crime Science	2	-
Public Law	-	1
Psychology, Clinical Psychology, Social Psychology	1	-
Management Science	1	-
Economics	1	7
Economics and Management Sciences	-	1

Response rate: 100%

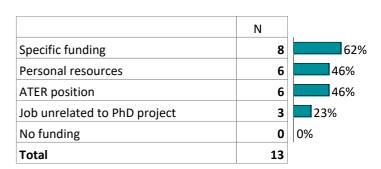
▶ Dual-Degree Thesis Program

2 foreign doctors were awarded a dual-degree, of whom **1** carried out his PhD program in collaboration with a research laboratory in his home country.

▶ Duration of PhD program*



▶ PhD funding



Response rate: 100%

Response rate: 93%

Sources of specific funding

	N		PhD funding contract types		
State funding	6	75%		N	
Regional government	1	13%	Doctoral	5	63%
French public research funding agencies	1	13%	Doctoral	<u> </u>	
	0	0%	Scholarship	3	38%
European Commission Funding	U	0%	Temporary job	1	13%
CIFRE	0	0%		0	00/
Both private and public funding (excluding CIFRE)	0	0%	Permanent job		11
Private funding from French-based organization	0	0%	Includes concurre (e.g. temp. + scho		cts
Foreign funding	0	0%		Res _i	ponse rate: 57 %

Response rate: 57%

^{*}Deviation between the defense date and the registration date in number of years

▶ Career Plan

	N	
Teaching or research in a public or private institution of higher education	8	62%
Working in the public sector excluding research and higher education	2	15%
None	1	8%
Pursuing or progressing in job held before PhD	1	8%
Working in public research	1	8%
Creating a company	0	0%
Working in R&D at a company	0	0%
Working in a company excluding R&D	0	0%
Career change	0	0%
Other	0	0%
Total	13	

Response rate: 93%

CNU Qualification (National Council of Universities)

5 doctors applied for a CNU qualification, of whom **4** received the qualification.

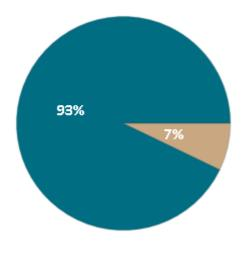
	Female	Male	Total
Received CNU qualification	2	2	4
Did not receive CNU qualification	1	-	1
Did not apply	2	7	9
Total	5	9	14

Response rate: 100%

Continuing studies

No doctor enrolled in a program or a civil service exam after their PhD.

Situation of PhD holders on December 1st 2019



	Female	Male	Total
Employed	4	9	13
Employed after 1/12/2019	-	-	0
Job Seeker	-	-	0
Other	1	-	1
Total	5	9	14

- ▶ 93% of the doctors from the class of 2016 were employed on December 1st 2019.
- ▶ 1 PhD holder was in another situation on December 1st 2019. He didn't give any further information about his situation.

KEY FIGURES

		Employed PhD holders							
			Contract Type		Sector		Other key figures		
	Employment rate (1)	<i>Cadre</i> rate ⁽²⁾	Permanent ⁽³⁾	Post-doctoral contracts (4)	Other contracts ⁽⁵⁾	Research ⁽⁶⁾	Not research ⁽⁷⁾	Median time spent before 1st job ⁽⁸⁾	Median gross salary ⁽⁸⁾
	100%	100%	46.2%	7.7%	46.2%	30.8%	69.2%	< 1 months	€2,637

- (1) Number of employed PhD holders/ (Number of employed PhD holders + Number of job seeking PhD holders)
- (2) Cadres of the following categories: civil servant, administrative, IT, company head, accredited profession, higher education teachers and scientific professions, secondary and school teachers
- (3) Number of PhD holders with a stable contract: permanent, civil servant, company head, accredited profession/Number of employed PhD holders
- (4) Number of PhD holders with a post-doctoral contract/Number of employed PhD holders
- (5) Number of employed PhD holders with another contract: temporary, interim, adjunct position, ATER/Number of employed PhD holders
- (6) Number of employed PhD holders in a company working in research/Number of employed PhD holders
- (7) Number of employed PhD holders in a company not working in research/Number of employed PhD holders
- (8) Median=value separating the top 50% of respondents and the 50% bottom respondents



Employment held on December 1st 2019

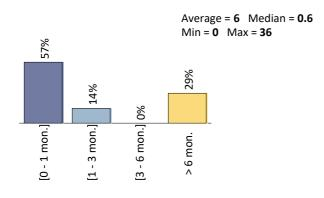
Current employment contract type

	Female	Male	Total
Permanent	3	3	6
Temporary (excl. post-doctoral)	-	5	5
Post-doctoral contract	-	1	1
ATER position	-	-	0
Adjunct position	1	-	1
Other	-	-	0
Total	4	9	13

Response rate: 100%


- **23%** of PhD holders were still working at the first job obtained after their PhD defense.
- **92.3%** of PhD holders worked full-time and **7.7%** worked part-time.
- Temporary contracts varied between 6 and 60 months, with the median duration being 24 months.
- ▶ **46%** of PhD holders had a stable job.

Time spent before 1st job



Response rate: 100%

Method of finding current job



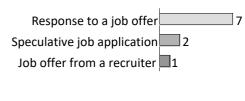
Response rate: 92%

Skills required for job

	N	
International work	9	90%
Staff management	6	60%
Budget management	5	50%
Project management	4	40%

Response rate: 92%

Method of applying for current job



Response rate: 77%

Functions held at current job

	N	
Consulting, analysis, expertise	7	
Research and Development	4	31%
Higher education and research	3	23%
Research valorization and assistance, innovation	2	15%
Steering or managing projects or teams, public policy	1	8%
Teaching (excluding higher education and research)	1	8%
Artistic creation	0	0%
Mediation, communication and scientific journalism	0	0%
Health	0	0%



Employment by activity sector



Response rate: 100%

Company categories

	N	%
International organization or non-EU organization	6	46%
Civil service	6	46%
Private company	1	8%
Your own	-	0%
Other	-	0%
Public company	-	0%
A non-profit association or organization	-	0%
Individual with an accredited or independent profession	-	0%
Total	13	100%

Company size



Response rate: 100%

Response rate: 100%

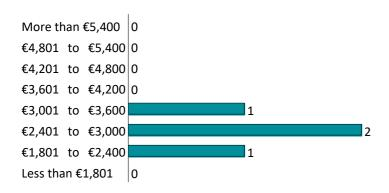
Employment status

	Female	Male	Total
Higher education teacher, scientific profession	2	1	3
Secondary school teacher	-	-	0
School teacher, instructor, or equivalent	-	-	0
Category A civil servant	1	1	2
Company head, retailer, or equivalent	-	-	0
Engineer or company technical cadre	-	6	6
Administrative or commercial cadre	1	1	2
Accredited profession, legal and technical	-	-	0
Accredited profession, medical	-	-	0
Salaried employee	-	-	0
Information, arts and entertainment profession	-	-	0
Intermediate profession, administrative and commercial	-	-	0
Total	4	9	13



Salaries of PhD holders (excluding bonuses)

83% of doctors were satisfied with their salary.



	Total
Average	€2,594
Min	€2,029
Max	€3,075
Median	€2,637

The gross monthly salary of PhD holders (excluding bonuses) varied between €2,029 and €3,075. The median gross salary was €2,637*.

Salaries are calculated based on full-time employment. The salaries of PhD holders working abroad were not taken into account.

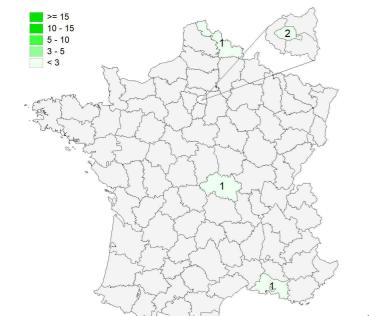
Response rate: 80%

Bonuses

Due to a lack of data, no information on bonuses can be given.

Location of employment

Numbers



Geographical distribution of jobs

Auvergne-Rhône-Alpes	1	8%
Ile-de-France	2	15%
Other department in mainland France	2	15%
Overseas France	0	0%
Abroad:	8	62%

Germany	1
Burkina Faso	2
Congo-Kinshasa	1
United States	2
Switzerland	1
Chad	1

List of jobs occupied

		Female	Male	Total
	Economist	0	3	3
	State Administrative Worker	0	1	1
	Research Fellow	0	1	1
	International Consultant	0	1	1
	University Lecturer and Researcher	0	1	1
<i>Cadre</i> job	University Instructor	1	0	1
	Associate Professor	1	0	1
	Secondary School Teacher	1	0	1
	Testing Manager	0	1	1
	Department Manager	1	0	1
	Innovation Manager	0	1	1
Total		4	9	13



Job Satisfaction

92% of doctors were satisfied with their job in general.

	Very satisfied	Satisfied	ssatisfied Di	Very issatisfied
General satisfaction with current professional situation	7	4	1	0
Satisfaction with prospective career development opportunities	6	6	0	0
Satisfaction with salary	3	7	1	1
Satisfaction with avenues opened by job	6	4	2	0
Satisfaction with appropriateness of job to PhD	5	6	1	0
General satisfaction with current professional situation	58	%	33%	8%
Satisfaction with prospective career development opportunities	50%		50%	
Satisfaction with salary	25%	58%		8% 8%
Satisfaction with avenues opened by job	50%		33%	17%
Satisfaction with appropriateness of job to PhD	42%		50%	8%

50% of doctors declared that a PhD was required to perform their current job and **92%** of doctors were satisfied with the appropriateness of the job to the PhD.

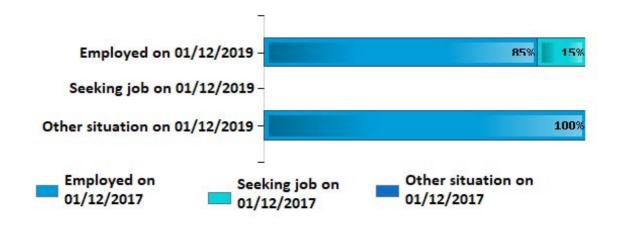
5 - Developments in doctors' situations 1 year and 3 years after receiving their degree

Situations on December 1st 2017 and 2019

	Employed		Job Seeker		Other		Total	
	N	%	N	%	N	%	N	%
Situation on 01/12/2017	12	86%	2	14%	-	0%	14	100%
Situation on 01/12/2019	13	93%	-	0%	1	7%	14	100%



▶ Development in doctors' situations after 1 year and after 3 years



85% of doctors employed on 01/12/2019 were already employed on 01/12/2017 and 15% were seeking a job on 01/12/2017.

GLOSSARY

ATER: Attaché Temporaire d'Enseignement et de Recherche (Temporary teaching and research assistant)

CNU: National Council of Universities to become an associate or full professor

CIFRE: Work placement agreement placing a PhD student in a company

Dual-Degree Thesis Program: A dual-degree thesis is a program to promote global engagement for PhD students and to develop scientific collaboration between foreign and French research teams.

Doctoral contract: The doctoral contract is the main type of funding granted to PhD students. The doctoral contract is open to all PhD students who have been enrolled for less than six months in their first year, with no age requirement.

Post-doctoral contract: A post-doctoral contract is a temporary work contract in the public and private research sphere, in France or abroad.

PhD degree: The PhD is the highest degree in higher education, training students for research by conducting research. In this respect, it is considered a professional research experience. It leads to the creation of new knowledge.

ED: Doctoral school

ED LSHS: Doctoral School of LITERATURE, HUMAN AND SOCIAL SCIENCES

ED SVSAE: Doctoral School of LIFE, HEALTH, AGRONOMY, AND ENVIRONMENTAL SCIENCES

ED SEJPG: Doctoral School of ECONOMIC, LAW, POLITICAL AND MANAGEMENT SCIENCES

ED SF: Doctoral School of FUNDAMENTAL SCIENCES

ED SPI: Doctoral School of ENGINEERING SCIENCES

MCU: Maitre de Conférence Universitaire (Associate Professor)

